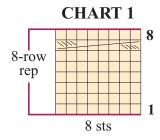
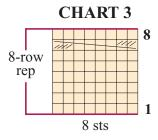
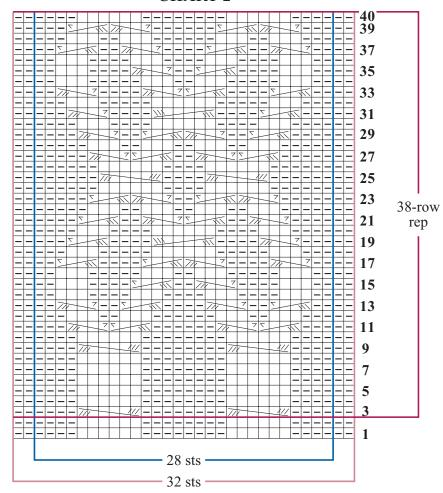
Shown in VK Fall 2008 on page 102. Instructions on pages 139 & 140.

CHART 2







Stitch Key

☐ K on RS, p on WS

4-st LC

6-st RC

□ P on RS, k on WS

4-st RPC

6-st LC

4-st LPC

8-st RC

8-st LC